Model 260MRT

MINI ROUGH TERRAIN SCISSOR LIFT

Features

65 x 102 in. (1.65 x 2.59 m) Steel Platform 4 ft (1.22 m) Manual Roll-Out **Deck Extension Fold-Down Platform Rails** Moveable, Removable Platform **Control Box Proportional Hydrostatic Drive** Control with Thumb Steer **Proportional Lift Up** 110V-AC Receptacle in Platform Horn Hourmeter 3 Degree Slope Alarm and Light **Lubrication-Free Scissor Arm Bushings Scissor Maintenance Prop Manual Descent Pull Cable Heavy Gauge Steel Chassis Hoods** Nickel Plated Pins, Yellow Zinc-Chromate **Plated Fasteners** 26 x 12 in. Lug Tread Tires **All Motion Alarm**

Accessories & Options

26 x 12 Foam Filled Tires Platform Work Lights Full Swing-Gate 110V-AC Generator Flashing Beacon 33.5 lb (19.73 kg) Propane Tank Hydraulic Leveling Jacks



Exceptional mobility on or off slab

- Narrow 69-inch chassis fits into tight spaces
- Standard four-wheel drive with 35% gradeability

Larger work platform, high capacity

- Large 65 x 102 in. deck space with 4-foot roll-out deck extension
- 1,250-pound platform capacity and up to 300 lb on the platform extension

Service and reliability

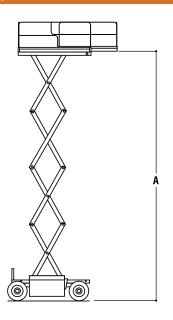
- Simplified ground control wiring for ease of service
- Automatic transmission control and full diagnostics

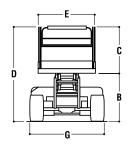
260MRT

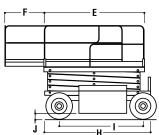
MINI ROUGH TERRAIN

SCISSOR LIFT

Specifications







Dimensions

A. Platform Height Elevated

B. Platform Height Lowered 4 ft 1.5 in. (1.26 m) C. Platform Railing Height 3 ft 7.5 in. (1.1 m) D. Overall Height 7 ft 9.5 in. (2.37 m) E. Platform Size 65 x 102 in. (1.65 x 2.59 m) F. Platform Extension 4 ft (1.22 m) G. Overall Width 5 ft 9 in. (1.75 m) H. Overall Length (no outriggers) 8 ft 9 in. (2.67 m) I. Wheelbase 6 ft 6 in. (1.98 m) J. Ground Clearance 8 in. (20 cm) 1,250 lb (567 kg) Platform Capacity Capacity on Deck Extension 300 lb (136 kg) Lift/Lower Speed 27/21 sec. Maximum Drive Height Full Height 7,360 lb (3,338 kg) Gross Vehicle Weight

26 ft (7.92 m)

Chassis

Drive Speed-Lowered Drive Speed-Elevated Gradeability 35%
Turning Radius (inside) 84 in. (2.13 m)
Tire Size/Type 26 x 12 Lug Tread Brakes Spring Applied Hydraulically Released

Power system

Dual Fuel Engine
Diesel Engine
Fuel Tank Capacity
Hydraulic Reservoir
Kubota 24.5 hp (18.3 kW)
Kubota 26 hp (19.4 kW)
7.5 gal. (28.39 L)
15 gal. (56.78 L)



Standard Four-Wheel Drive for Terrainability



Strengthened Arm Stack for Improved Stack Rigidity

The JLG "1 & 5" Warranty

JLG Industries, Inc. backs our products with our exclusive "1 & 5" Warranty. We provide coverage on all products for one (1) full year, and cover all specified major structural components for five (5) full years. Due to continuous product improvements, we reserve the right to make specification and/or equipment changes without prior notification. This machine meets or exceeds applicable OSHA Regulations in 29 CFR 1910.67, 29 CFR 1926.453 and ANSI A92.6-2006 as originally manufactured for intended applications.



JLG Industries, Inc.

1 JLG Drive McConnellsburg, PA 17233-9533 Telephone 717-485-5161 Toll-free in US 877-JLG-LIFT Fax 717-485-6417

www.jlg.com

An Oshkosh Truck Corporation Company

Form No.: SS-260MRT-100-60M Part No.: 3131404 R060507 Printed in USA